

DATE: October 16, 2018

TO: Jeff Kajs

SUBJECT: Lewisville HS - IAQ - Air Test Results - Room G-215, Hallway by

Room G-215, Room G-312 and 3rd Floor Hallway by Stairs & Restroom

On Thursday 10/11, Apex-Titan Air tested Room G-215, Hallway by Room G-215, Room G-312 and 3rd Floor Hallway by Stairs & Restroom. It is typically assumed that indoor spore levels in an area with filtered or air conditioned air, and activity levels associated with schools average below the outdoor levels. Data from the airborne fungi sampling indicated that the total indoor concentration of mold/fungi in Room G-215, was **0.5%**, Hallway by Room G-215, was **5.6%**, Room G-312, was **3.1%**, 3rd Floor Hallway by Stairs & Restroom, was **3.9%** of the outdoor levels. Utilizing this theory, the indoor concentrations are well within the acceptable guidelines for areas with filtered air or air conditioning. If you have any questions, please call me. Thanks,

Paul

Paul Siddall
Maintenance Energy Auditor (IAQ)
Facility Services
Lewisville ISD
340 Lake Haven Rd
Lewisville, TX 75057



October 29, 2018

Lewisville Independent School District 340 Lake Haven Lewisville, Texas 75057 Attn: Mr. Paul Siddall

Re: Limited Mold Assessment

Lewisville High School

Room G215, Room G312, 2nd Floor Corridor near Room G215,

3rd Floor Corridor near Restrooms and Stairs

1098 West Main Street Lewisville, Texas 75067 LISD PO No. 91904743-00 Apex Project No. 725010727153

Introduction

Apex TITAN, Inc., a subsidiary of Apex Companies, LLC (APEX) conducted limited mold assessment activities for the Lewisville Independent School District (Lewisville I.S.D.) within Room G215, Room G312, 2nd Floor Corridor near Room G215 and the 3rd Floor Corridor near Restrooms and Stairs of Lewisville High School located at 1098 West Main Street in Lewisville, Texas (hereinafter referred to as the "Site"). The investigation was limited to areas of the Site identified by Lewisville I.S.D. as described below. The assessment was performed by Mr. David Davis, a State of Texas licensed Mold Assessment Consultant (Lic. No. MAC1335) on October 11, 2018. Apex's mold services definitions and limitations are included as an attachment to this report.

Regulatory Overview

The Texas Department of Licensing and Regulation (TDLR) regulates fungal assessment and remediation activities under the Texas Mold Assessment and Remediation Rules (TMARR). Effective January 1, 2005, the TMARR requires that fungal assessments be performed by a TDLR-licensed Mold Assessment Technician (MAT) or Mold Assessment Consultant (MAC) following specified minimum work practices and procedures. Bulk, surface and air samples collected during a fungal assessment must be analyzed by a TDLR-licensed mold analysis laboratory. Visible fungal growth that exceeds 25 contiguous square feet is considered a regulated quantity and must be remediated by a licensed Mold Remediation Contractor (MRC) in accordance with a site specific fungal remediation protocol prepared by a MAC.

Investigation Areas

Lewisville I.S.D. identified the following physical portions of the Site as the target investigation areas ("Investigation Areas") for mold assessment: readily accessible areas within Room G215, Room G312, 2nd Floor Corridor near Room G215 and the 3rd Floor Corridor near Restrooms and Stairs. Apex's mold assessment services were limited to the Investigation Area(s) identified by Lewisville, I.S.D. Additional areas or portions of the Site were out-of-scope and not included in Apex's mold assessment or this report at this time.

Scope of Work

As established in Apex's Mold Assessment Proposal (No. P725010727180) dated October 4, 2018. Apex's scope-of-work was to provide visual and/or analytical mold assessment and related services in the Investigation Area which included:

Visual Reconnaissance: Apex performed a visual reconnaissance of the Investigation Areas for visible indications of moisture intrusion (as indicated by staining or visible moisture) and/or suspect mold growth. Apex's visual reconnaissance only included readily accessible or visible portions of the Investigation Areas.

Suspect Mold Growth Sampling and Analysis: Apex collected limited ambient air samples for nonviable mold spores utilizing Air-O-Cell cassettes. "Air-O-Cell" refers to slit impaction air sampling cassettes manufactured by Zefon Analytical Accessories, St. Petersburg, Florida.

Site Reconnaissance Observations/Findings and Recommendations

Apex's Mold Assessment Site reconnaissance was performed on October 11, 2018 by Mr. David Davis, a TDLR-licensed MAC. Apex's visual reconnaissance of the Investigation areas revealed the following:

Visual Assessment

At the time of the assessment no visible mold growth (VMG), odors or excessive dust were noted within the Investigated Areas.

Temperature and Relative Humidity

Temperature, relative humidity and moisture content readings collected from within the investigation areas on October 11, 2018 are presented in Table 1 below.

Relative humidity is a measure of the moisture content of air and is closely tied to the comfort of the office/workplace temperature. As with temperature, there are no regulations governing acceptable office/workplace humidity ranges. Humidity levels in the office/workplace are not only related to health effects, but also have operational impacts on modern office equipment.

Workplace/office temperatures have historically been considered a subjective factor because the perception of uncomfortable temperature levels is specific to each individual. There are no regulations governing acceptable office/workplace temperature ranges, but significant research has been conducted which indicates that there are temperature ranges that are not only comfortable but also result in optimum performance. ASHRAE (American Society of Heating, Refrigerating & Air Conditioning Engineers) has published guidelines describing thermal environmental conditions that at least 80% of the persons who occupy that environment will find acceptable or "comfortable."

Moisture content readings were obtained by pushing the moisture probe pins into surfaces. The measured values were then displayed on a colored scale depicting if the materials measured were normal (dry), higher than normal but not critical (at risk) or contained excessive moisture levels (wet).



TABLE 1 Temperature, Relative Humidity and Moisture Content Readings October 11, 2018									
Applicable limits and guidelines	Temperature (°F) Winter: 68-74.5°F Summer: 73-79°F	Relative Humidity (%) Winter: 22-60% Summer: 30-60%							
Sample Location		33 77							
Room G215	74.3	56.0							
Room G312	72.9	59.0							
2 nd Floor Corridor near Room G215	74.0	57.7							
3 rd Floor Corridor near Restrooms and Stairs	72.9	59.0							
Exterior – Front of School in Parking Lot	68.1	52.4							

Air Monitoring Results

Apex collected four (4) samples from the interior of the Investigation Areas and one (1) reference sample from the exterior of the building. The microbial samples were analyzed by Moody Labs (Moody) in Farmers Branch, Texas; SMMS is a State of Texas licensed mold analysis laboratory and accredited under the AIHA Laboratory Quality Assurance Program for Environmental Microbiology.

Room G215

Air testing performed using spore traps indicated that total airborne mold spores within Room G215 were lower as compared to those measured outside of the building at the time the sampling was performed. The total fungal spore concentration within the class room was reported as 80 spores/m³, while the exterior levels were reported as 14,487 spores/m³.

Room G312

Air testing performed using spore traps indicated that total airborne mold spores within Room G312 were lower as compared to those measured outside of the building at the time the sampling was performed. The total fungal spore concentration within the class room was reported as 452 spores/m³, while the exterior levels were reported as 14,487 spores/m³.

2nd Floor Corridor near Room G215

Air testing performed using spore traps indicated that total airborne mold spores within the 2nd Floor Corridor near Room G215 were lower as compared to those measured outside of the building at the time the sampling was performed. The total fungal spore concentration within the class room was reported as 811 spores/m³, while the exterior levels were reported as 14,487 spores/m³.

3rd Floor Corridor near Restrooms and Stairs

Air testing performed using spore traps indicated that total airborne mold spores within the 3rd Floor Corridor near Restrooms and Stairs were lower as compared to those measured outside of the building at the time the sampling was performed. The total fungal spore concentration



within the class room was reported as 571 spores/m³, while the exterior levels were reported as 14,487 spores/m³.

The American Conference of Governmental Industrial Hygienists (ACGIH) sets forth assessment criteria related to the "indoor/outdoor" relationship where the indoor air quality should be at or below that of outdoor air quality with regard to fungal spores (see ACGIH Bioaerosols, Assessment and Controls publication, 1999).

Conclusions and Recommendations

Based on Apex's limited assessment and the analytical results collected, it appears that the indoor air quality, as it relates to airborne fungi was within recommended guidelines on the day of the assessment.

Limitations

Assessment findings and recommendations are subject to the following limitations:

- 1. This assessment was based on a limited assessment of conditions existing at the time of the site assessment and presumes that the conditions that caused the initial moisture incursion and resultant mold growth have been corrected as reported.
- The samples collected are representative of the specific time and location where they were collected and may not be indicative of conditions throughout the entire structure. Results of the assessment should not be extrapolated to represent other areas in the building. Bioaerosol levels are highly variable from day-to-day with results depending on environmental factors such as occupancy, temperature, humidity, airflows, and sunlight levels.
- 3. The room was occupied at the time of the assessment therefore destructive exploration of duct work and sheetrock was not performed.

The recommendations and conclusions made in this report may change or need to be amended as new information is obtained, particularly as remediation or renovation processes occur and previously "hidden" or inaccessible areas (such as wall cavities and behind cabinetry) are exposed. The recommendations and conclusions contained within this report represent the best professional judgment of Apex based on the data collected at the time of the assessment as contained herein and this report should be reviewed in its entirety. Apex is not responsible for the use of this information outside of its intended purpose. All occupant health inquiries should be referred to a physician knowledgeable in the health effects of environmental mold exposure.

This document is the rendering of a professional service, the essence of which is the advice, judgment, opinion, or professional skill. In the event that additional information becomes available that could affect the conclusions reached in this investigation, Apex reserves the right to review some or all of the opinions presented herein and change the resulting recommendations, if required.



This report has been prepared for the exclusive use of Lewisville I.S.D. No unauthorized reuse or reproduction of this report, in part or whole, shall be permitted without prior written consent. If you have any questions regarding this report or if we can assist you with any other matter, please contact the undersigned at (469) 365-1100.

Sincerely,

Apex TITAN, Inc.

Phillip G. Fronczek, CHMM

Texas Mold Assessment Consultant

Lic. No. MAC1246

Attachments: Analytical Results/Chain of Custody, Mold Services Definitions & Limitations,

State Licenses



ATTACHMENTS



ATTACHMENT 1

ANALYTICAL RESULTS/CHAIN OF CUSTODY





Summary

TDLR License No.: LAB0117 2051 Valley View Lane AIHA EMPAT ID: 102577

Farmers Branch, TX 75234 Phone: (972) 241-8460

Client: Apex Titan, Inc. - Dallas **Lab Job No.:** 18F-13103

Project: Lewisville High School, 1098 W Main St., Lewisville, TX **Report Date:** 10/12/2018 7:08 PM

725010727153 Project #: **Sample Date:** 10/11/2018

Sample Type: Spore Trap, Non-cultured Spore Trap Type: Allergenco D

Test Method: Mold: ASTM D7391-17e1 - Standard Profile Page 1 of 3

On 10/11/2018, five (5) samples were submitted by David Davis of Apex Titan, Inc. - Dallas (located at 12100 Ford. Rd., Suite 401, Farmers Branch, TX 75234) for Spore Trap, Non-cultured mold analysis. This report consists of three sections; a summary section, a data detail section, and an analytical notes section.

Sample Number	Volume (liters)	Sample Description	Identification			ntration
2646330	75	Area, Inside Room G215	Aspergillus / Penicillium Basidiospores Hyphal / Spore Fragments - Dematiaceous		40 27 13	50% 34% 16%
				Total:	80	100%
2646300	75	Area, 2nd Floor Corridor, Near G215, Under Leak Area from Fall 2017	Myxomycete / Rust / Smut Aspergillus / Penicillium Cladosporium Hyphal / Spore Fragments - Dematiaceous Ascospores Coprinus group Drechslera / Bipolaris group Curvularia Basidiospores Alternaria		493 133 53 40 27 13 13 13 13	61% 16% 7% 5% 3% 2% 2% 2% 2%
2646341	75	Area, Inside Room G312, Under Leak Area from Spring 2018	Myxomycete / Rust / Smut Cladosporium Basidiospores Aspergillus / Penicillium Hyphal / Spore Fragments - Dematiaceous Drechslera / Bipolaris group Curvularia	Total:	811 213 120 40 40 13 13	100% 47% 27% 9% 9% 3% 3%
				Total:	452	100%



Summary

2051 Valley View Lane Farmers Branch, TX 75234 Phone: (972) 241-8460

Client: Apex Titan, Inc. - Dallas

Project : Lewisville High School, 1098 W Main St., Lewisville, TX

Project #: 725010727153

Sample Type: Spore Trap, Non-cultured

Test Method: Mold: ASTM D7391-17e1 - Standard Profile

Lab Job No.: 18F-13103

Report Date: 10/12/2018 7:08 PM

Sample Date: 10/11/2018

Spore Trap Type: Allergenco D

Page 2 of 3

TDLR License No.: LAB0117

AIHA EMPAT ID: 102577

On 10/11/2018, five (5) samples were submitted by David Davis of Apex Titan, Inc. - Dallas (located at 12100 Ford. Rd., Suite 401, Farmers Branch, TX 75234) for Spore Trap, Non-cultured mold analysis. This report consists of three sections; a summary section, a data detail section, and an analytical notes section.

Sample Number	Volume (liters)	Sample Description	Identification		ntration
2646343	75	Area, 3rd Floor Corridor, Near Restrooms and Stairs	Aspergillus / Penicillium Cladosporium Myxomycete / Rust / Smut Basidiospores Hyphal / Spore Fragments - Dematiaceous Ascospores Agaricales group Pithomyces Drechslera / Bipolaris group	93 93 40 40 13 13	23% 21% 16% 16% 7% 7% 2% 2%
2646305	75	Background, Front of School in	Curvularia Total:	571 6300	2% 100%
2040303		Parking Lot * See Analytical Notes report for further details	Basidiospores Cladosporium Ascospores Hyphal / Spore Fragments - Dematiaceous Aspergillus / Penicillium Myxomycete / Rust / Smut Coprinus group Cercospora Agaricales group Alternaria Hyphal / Spore Fragments - Hyaline Fusicladium Stachybotrys Drechslera / Bipolaris group Curvularia	5455 920 373 347 307 280 240 120 80 13 13 13	43% 38% 6% 3% 2% 2% 2% <1% <1% <1% <1% <1% <1% <1%
			Total:	14487	100%



2051 Valley View Lane

Project:

IAQ Mold Report

Summary

TDLR License No.: LAB0117 AIHA EMPAT ID: 102577

Farmers Branch, TX 75234 Phone: (972) 241-8460

Client: Apex Titan, Inc. - Dallas

Lewisville High School, 1098 W Main St., Lewisville, TX

Project #: 725010727153

Sample Type: Spore Trap, Non-cultured

Test Method: Mold: ASTM D7391-17e1 - Standard Profile

Lab Job No.: 18F-13103

Report Date: 10/12/2018 7:08 PM

Page 3 of 3

Sample Date: 10/11/2018

Spore Trap Type: Allergenco D

On 10/11/2018, five (5) samples were submitted by David Davis of Apex Titan, Inc. - Dallas (located at 12100 Ford. Rd., Suite 401, Farmers Branch, TX 75234) for Spore Trap, Non-cultured mold analysis. This report consists of three sections; a summary section, a data detail section, and an analytical notes section.

Sample Number	Volume (liters)	Sample Description	Identification	Concentration spores/cubic meter

Results may not be reported except in full. Data contained in this test report relates only to the samples tested. This report does not express or imply interpretation of

Moody Labs assumes no responsibility for the manner in which these samples were collected or handled prior to being received at this laboratory. Moody Labs assumes no responsibility for the qualifications of personnel performing sampling and/or interpretations of this data.

Analyst(s): Rebecca Lutz

Lab Director: Bruce Crabb

Lab Manager: Heather Lopez

Thank you for choosing Moody Labs

Approved Signatory:

Approved Signatory:

Reme Call

SMLMS v12.87

This Page Left Intentionally Blank



Client:

Project:

Project #:

IAQ Mold Report

Data Detail

2051 Valley View Lane

Farmers Branch, TX 75234 Phone: (972) 241-8460

725010727153

Apex Titan, Inc. - Dallas

Lewisville High School, 1098 W Main St., Lewisville, TX

Lab Job No.: 18F-13103

Report Date: 10/12/2018 7:08 PM

TDLR License No.: LAB0117

AIHA EMPAT ID: 102577

Sample Date: 10/11/2018

Sample Date: 10/11/2016

Spore Trap Type: Allergenco D

Sample Type: Spore Trap, Non-cultured **Test Method:** Mold: ASTM D7391-17e1 - Standard Profile

This report consists of three sections; a summary section, a data detail section, and an analytical notes section. Results may not be reported except in full.

Sample ID:	2646330			2646300					2646341						
Location:	Area, Inside Room G215				Area, 2nd Floor Corridor, Near G215, Under Leak Area from Fall 2017					Area, Inside Room G312, Under Leak Area from Spring 2018					
Media Expires On:			Мау	2019				Мау	2019				May	2019	
Notes Included:															
Volume:			7	5				7	5				7	5	
	raw ct.	RL	spores/m³	%total	spores/m³ SF	raw ct.	RL	spores/m³	%total	spores/m³ SF	raw ct.	RL	spores/m³	%total	spores/m³ SF
Agaricales group															
Alternaria						1	13	13	2%	10					
Ascospores						2	13	27	3%	30					
Aspergillus / Penicillium	3	13	40	50%	40	10	13	133	16%	130	3	13	40	9%	40
Basidiospores	2	13	27	34%	30	1	13	13	2%	10	3	13	40	9%	40
Cercospora															
Chaetomium															
Cladosporium						4	13	53	7%	50	9	13	120	27%	120
Coprinus group						1	13	13	2%	10					
Curvularia						1	13	13	2%	10	1	13	13	3%	10
Drechslera / Bipolaris group						1	13	13	2%	10	1	13	13	3%	10
Fusicladium															
Hyphal / Spore Fragments - Dematiace	1	13	13	16%	10	3	13	40	5%	40	1	13	13	3%	10
Hyphal / Spore Fragments - Hyaline															
Memnoniella															
Myxomycete / Rust / Smut						37	13	493	61%	490	16	13	213	47%	210
Pithomyces															
Stachybotrys															
TOTALS	6		80	100%	80	61		811	100%	810	34		452	100%	450
Analyst			Rebec	ca Lutz				Rebec	ca Lutz				Rebeco	ca Lutz	
Analysis Date			10/12	/2018				10/12	/2018				10/12	/2018	
Debris Rating			2	2				4	1				3	3	
Debris Composition															
Fibers			1,	/5				2	/5				2/	′5	
Inorganic/Other			2	/5				3,	/5				2/	′5	
Insect Parts			0.	/5				1,	/5				0/	′5	
Pollen			0.	/5				1,	/5				0/	/5	
Skin/Dander			2	/5				4,	[/] 5				3/	<u></u>	



Data Detail

2051 Valley View Lane

Farmers Branch, TX 75234 Phone: (972) 241-8460

TDLR License No.: LAB0117 AIHA EMPAT ID: 102577

Client: Apex Titan, Inc. - Dallas Lab Job No.: 18F-13103

Project: Lewisville High School, 1098 W Main St., Lewisville, TX Report Date: 10/12/2018 7:08 PM

Project #: 725010727153 **Sample Date:** 10/11/2018

Sample Type: Spore Trap, Non-cultured

Spore Trap Type: Allergenco D

Test Method: Mold: ASTM D7391-17e1 - Standard Profile

This report consists of three sections; a summary section, a data detail section, and an analytical notes section. Results may not be reported except in full.

Sample ID:	2646343				2646305								
Location:	Area, 3rd Floor Corridor, Near Restrooms and Stairs					Background, Front of School in Parking Lot							
Media Expires On:			May	2019				May	2019				
Notes Included:							9	See Analy	tical No	tes			
Volume:			7	5				7	5				
	raw ct.	RL	spores/m³	%total	spores/m³ SF	raw ct.	RL	spores/m³	%total	spores/m³ SF			
Agaricales group	1	13	13	2%	10	9	13	120	<1%	120			
Alternaria						6	13	80	<1%	80			
Ascospores	3	13	40	7%	40	69	13	920	6%	920			
Aspergillus / Penicillium	10	13	133	23%	130	26	13	347	2%	350			
Basidiospores	7	13	93	16%	90	126	50	6300	43%	6300			
Cercospora						18	13	240	2%	240			
Chaetomium													
Cladosporium	9	13	120	21%	120	150	36	5455	38%	5500			
Coprinus group						21	13	280	2%	280			
Curvularia	1	13	13	2%	10	1	13	13	<1%	10			
Drechslera / Bipolaris group	1	13	13	2%	10	1	13	13	<1%	10			
Fusicladium						1	13	13	<1%	10			
Hyphal / Spore Fragments - Dematiace	3	13	40	7%	40	28	13	373	3%	370			
Hyphal / Spore Fragments - Hyaline						1	13	13	<1%	10			
Memnoniella													
Myxomycete / Rust / Smut	7	13	93	16%	90	23	13	307	2%	310			
Pithomyces	1	13	13	2%	10								
Stachybotrys						1	13	13	<1%	10			
TOTALS	43		571	100%	570	481		14487	100%	14000			
Analyst			Rebeco	ca Lutz				Rebeco	ca Lutz				
Analysis Date			10/12	/2018				10/12	/2018				
Debris Rating			3	3				2	2				
Debris Composition													
Fibers			2/	/5		2/5							
Inorganic/Other			3/	/5				3/	/5				
Insect Parts			0/	/5		1/5							
Pollen			0/	/5				1/	/5				
Skin/Dander			3/	/5				1/	/5				

End of Data Detail section

18F-13103 SMLMS v12.87



Analytical Notes

TDLR License No.: LAB0117

AIHA EMPAT ID: 102577

2051 Valley View Lane

Farmers Branch, TX 75234 Phone: (972) 241-8460

Client: Apex Titan, Inc. - Dallas Lab Job No.: 18F-13103

Project: Lewisville High School, 1098 W Main St., Lewisville, TX Report Date: 10/12/2018 7:08 PM

Sample Type: Spore Trap, Non-cultured Spore Trap Type: Allergenco D

Test Method: Mold: ASTM D7391-17e1 - Standard Profile Page 1 of 2

This report consists of three sections; a summary section, a data detail section, and an analytical notes section. Results may not be reported except in full.

Samples Analyzed

Sample No 2646305 : Background, Front of School in Parking Lot

Notes: Please note: the minimum detection limit for Basidiospores is 50 spores / cubic meter. When comparing

results to other samples, use calculated results, not raw numbers.

Please note: the minimum detection limit for Cladosporium is 36 spores / cubic meter. When comparing

results to other samples, use calculated results, not raw numbers.

Field Blanks

No discernable field blanks were submitted with this set of samples.

NOTE: All remaining samples suitable for analysis.

Methods

Method: ASTM D7391-17e1: Categorization and Quantification of Airborne Fungal Structures in an Inertial Impaction Sample by Optical Microscopy.

Samples are read at 100% unless noted. Partial readings may be employed when concentrations are elevated. Use final spore concentrations, not raw spore counts, for interpretation of results.

Calculation: Spores/cubic meter = (Raw spore count)*(RL)

Note: RL (Reporting Limit) is based upon 1 raw spore count.

Moody Labs recommends two significant figures for calculated values based on ASTM D7391-17e1.

This report must not be used by the customer to claim product certification, approval, or endorsement by AIHA, ISO, or any agency of the Federal Government.

Debris Rating Key

- 0 No linear trace detected
- 1 Trace particulate/debris
- 2 Light particulate/debris
- 3 Moderate particulate/debris.
- 4 Substantial particulate/debris
- 5 Extensive particulate/debris
- 6 Field blank
- 10 Hold Sample
- 11 Modified Analysis per Client Instructions

NOTE: Particulate/debris are defined as skin, fibers, pollen grains, insect parts, fungal and/or other non-fungal particles.

SMLMS v12.87



Analytical Notes

2051 Valley View Lane

Farmers Branch, TX 75234 Phone: (972) 241-8460

Client: Apex Titan, Inc. - Dallas

Project: Lewisville High School, 1098 W Main St., Lewisville, TX

Project #: 725010727153

Sample Type: Spore Trap, Non-cultured

Test Method: Mold: ASTM D7391-17e1 - Standard Profile

Lab Job No.: 18F-13103

Report Date: 10/12/2018 7:08 PM

TDLR License No.: LAB0117

AIHA EMPAT ID: 102577

Sample Date: 10/11/2018

Spore Trap Type: Allergenco D

Page 2 of 2



This report consists of three sections; a summary section, a data detail section, and an analytical notes section. Results may not be reported except in full.







End of Analytical Notes section 18F-13103

TDLR License No.: LAB0117 AIHA EMPAT ID: 102577 10/12/2018 7:08 PM **Sample Date:** 10/11/2018 18F-13103 Report Date Lab Job No. Supplemental Overview **IAQ Mold Report** for Contribed in lookes to mon't punctioned Shar Direamontead lean, toohtoo, bold bic, seam Shor on the same same same saken same saken same Lewisville High School, 1098 W Main St., Lewisville, TX Troubstant Med Carls, Under Least Med Part Fall and The Med And Carls, Under Least Med And Fall State Med Control, West Carls, Under Least Med Land Tour Med Land The Med Land 16000_— 14000 12000-10000 2000-8000 0009 4000 Farmers Branch, TX 75234 Phone: (972) 241-8460 Total Spores/m³ Apex Titan, Inc. - Dallas 725010727153 2051 Valley View Lane Moody Labs Project #: Project: Client:



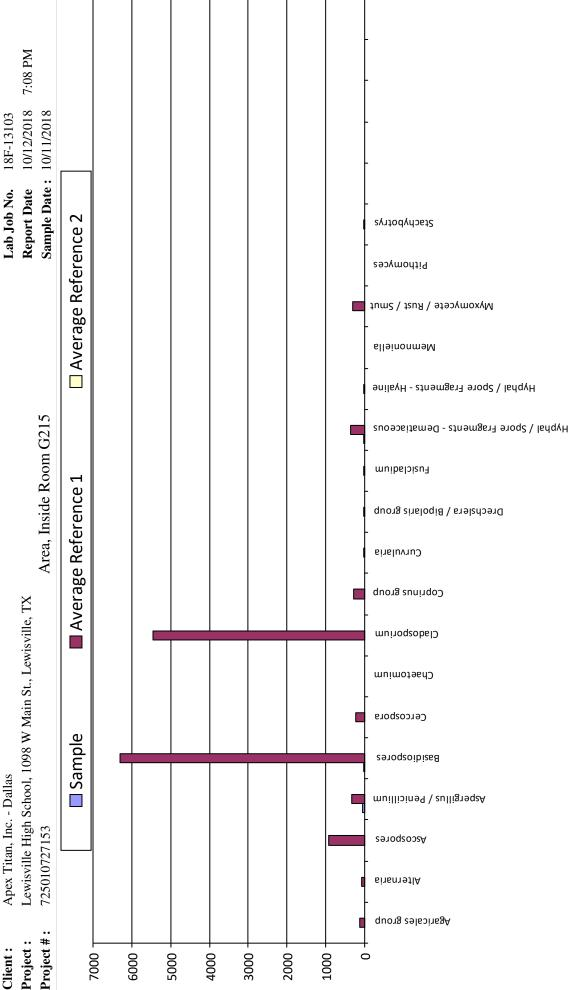
Supplemental Overview

TDLR License No.: LAB0117 AIHA EMPAT ID: 102577

Farmers Branch, TX 75234 Phone: (972) 241-8460

2051 Valley View Lane

Apex Titan, Inc. - Dallas



Average Reference 1 = Background, Front of School in Parking Lot



Supplemental Overview

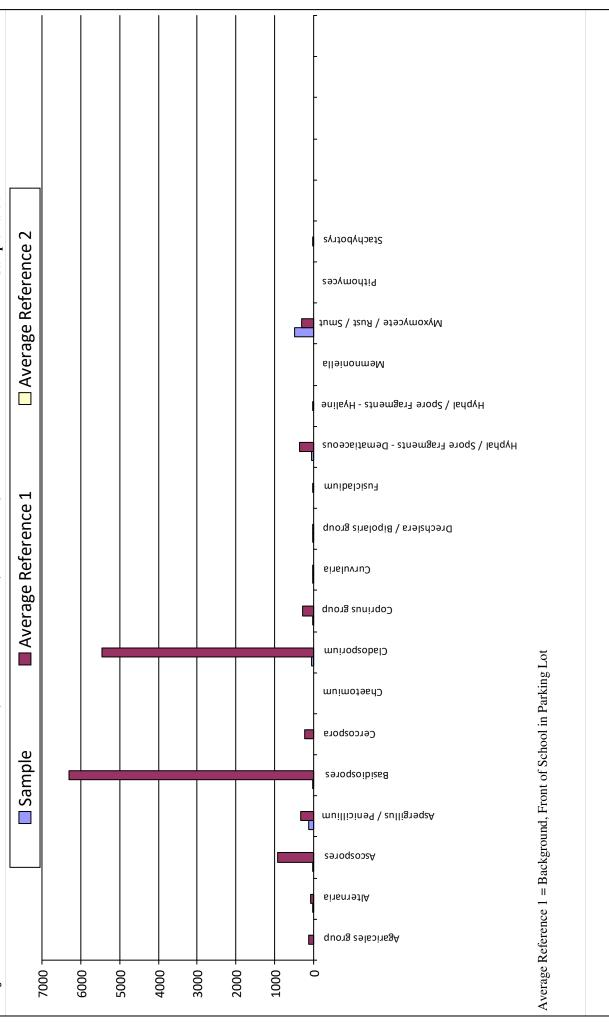
TDLR License No.: LAB0117 AIHA EMPAT ID: 102577

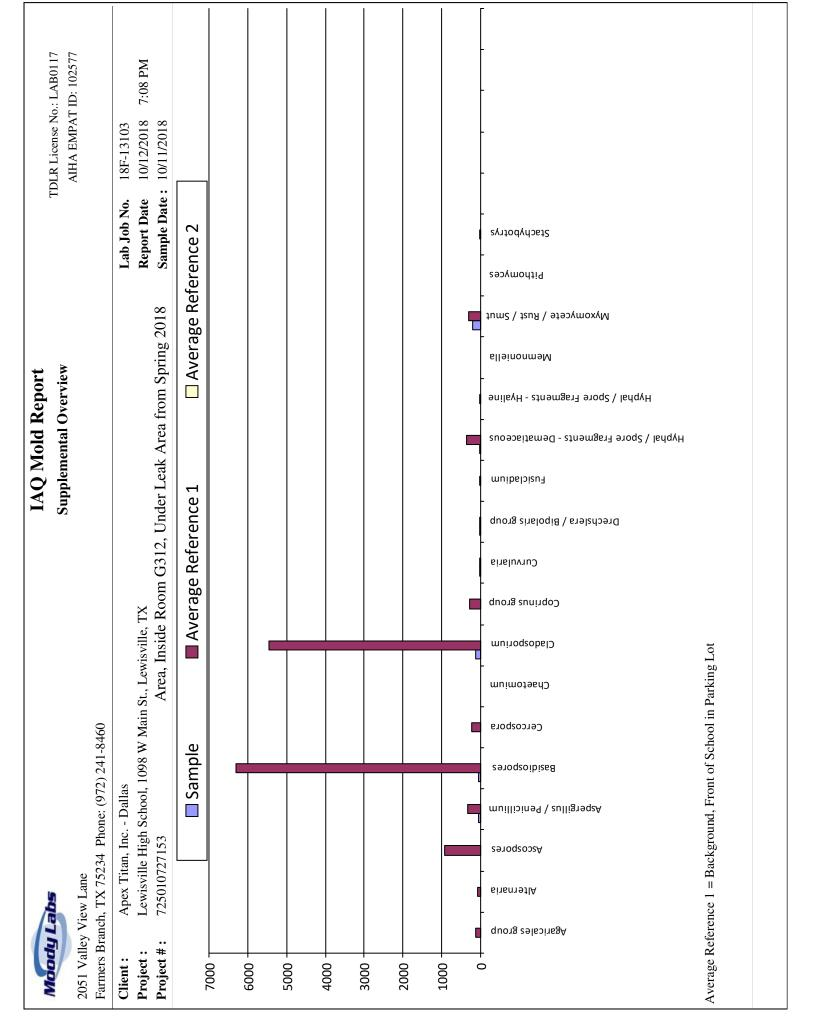
Farmers Branch, TX 75234 Phone: (972) 241-8460

2051 Valley View Lane

Apex Titan, Inc. - Dallas

7:08 PM 10/12/2018 Area, 2nd Floor Corridor, Near G215, Under Leak Area from Fall 2017 Sample Date: 10/11/2018 18F-13103 Report Date Lab Job No. Lewisville High School, 1098 W Main St., Lewisville, TX 725010727153 Project #: Project: Client:





TDLR License No.: LAB0117 **AIHA EMPAT ID: 102577** 7:08 PM 10/12/2018 **Sample Date:** 10/11/2018 18F-13103 Report Date Lab Job No. ☐ Average Reference 2 Stachybotrys Pithomyces Myxomycete / Rust / Smut Area, 3rd Floor Corridor, Near Restrooms and Stairs Memnoniella Supplemental Overview IAQ Mold Report Hyphal / Spore Fragments - Hyaline Hyphal / Spore Fragments - Dematiaceous Fusicladium Average Reference 1 Drechslera / Bipolaris group Curvularia Coprinus group Lewisville High School, 1098 W Main St., Lewisville, TX MuiroqsobelD Average Reference 1 = Background, Front of School in Parking Lot Chaetomium Cercospora Farmers Branch, TX 75234 Phone: (972) 241-8460 Sample Sample Basidiospores Apex Titan, Inc. - Dallas Aspergillus / Penicillium 725010727153 Ascospores 2051 Valley View Lane Alternaria Agaricales group Project #: Project: Client: 0009 0 7000 5000 4000 3000 2000 1000

TDLR License No.: LAB0117 **AIHA EMPAT ID: 102577** 7:08 PM 10/12/2018 **Sample Date:** 10/11/2018 18F-13103 Report Date Lab Job No. ☐ Average Reference 2 Stachybotrys Pithomyces Myxomycete / Rust / Smut Memnoniella Background, Front of School in Parking Lot Supplemental Overview IAQ Mold Report Hyphal / Spore Fragments - Hyaline Hyphal / Spore Fragments - Dematiaceous Fusicladium Average Reference 1 Drechslera / Bipolaris group Curvularia Coprinus group Lewisville High School, 1098 W Main St., Lewisville, TX MuiroqsobelD Average Reference 1 = Background, Front of School in Parking Lot Chaetomium Cercospora Farmers Branch, TX 75234 Phone: (972) 241-8460 Sample Sample Basidiospores Apex Titan, Inc. - Dallas Aspergillus / Penicillium 725010727153 End of Supplemental Overview section Ascospores 2051 Valley View Lane Alternaria Agaricales group Project #: Project: Client: 0009 0 7000 5000 4000 3000 2000 1000 18F-13103



	A 0	
Lab Job #	8-13103 Al	lerD5
Lab Job #	Si	U
Lab Job #_		

Please call in advance for immediate, after-hour, & weekend pricing & availability.

PCM Air (749 TOTAL DUST ASBESTOS T Air AHERA Air 7402 (I Bulk	Immediate DO) Immediate CO500/06 EM Method Modified) Me/Micro Vac	1 day 2 day Analyze All 1 day 2 day 2 day 2 day 1 day 2 day 2 day 1 day 2 day	☐ Positive S ☐ 3 day ☐ 5 ☐ 24 hr ☐ 3 day ☐ 5 ☐ 3 day ☐ 5	Stop St Ex Cu 5 day Ar **Tu BAC Co Co	rect Exa andard a panded Iture** lalyze B rnaround TERIA* Iony Co C + Grar liform 8 gionella	Air Air Air Air Air Anks d of Cultur ** unts (CC m Stain t E. coli (☐ Immediate ☐ 10-14 days ☐ Yes re Samples subje) P/A)	☐ 1 day ☐ 2 day ☐ No ct to Culture Growth** ☐ 3 day ☐ 5 day ☐ 3 day ☐ 5 day ☐ 2-3 day ☐ 14 days	_
Billing Compan	y / City: _	Apex Titan Inc., [Dallas				# of Samples:	5	
Submitter's Com	pany: _A	pex Titan Inc., Da	llas		· · · · · · · · · · · · · · · · · · ·	,	Sample Date:	10-11-18	_
Submitter's Nam	ne: <u>DAV</u>	ID DAVIS					Project #:	725010727153	_
Project: <u>Lewi</u>	sville High Sc	hool, 1098 West Main	Street, Lewsivill	e, Texas			Phone #:	469-365-1100	_
Contact Informa	ation: Name:	Apex Titan In	c., Dallas.				Mobile #:	763-286-7775	_
E-mail Results to	c: david.d	avis@apexcos.com; v	ewald@apexcos	.com					_
Invoice Address: *Please review paperw Notes: LIMIT	ork and samples befo	Ford Road, #401, re submitting to lab. Unsealed / imp	Dallas, IA / 5 property packaged / damag	234 ged / expired samples	or excessive a	dministrative re			- -
Sample #		Sample Description	n	VOLUME	RH	TEMP	Locat	tion / Notes	_
2646330	AREA			75	56.0	74.3	INSIDE ROOM	·	_
2646300	AREA			75	57.7	74.0		RRIDOR, NEAR G215, REA FROM FALL 2017	
2646341	AREA			75	59.4	72.9	INSIDE ROOM (G312, UNDER LEAK RING 2018	
2646343	AREA			75	59.0	72.9		RRIDOR, NEAR REST	
2646305	BACKGROU	IND		75	54.2	68.1	FRONT OF SCH	OOL IN PARKING LOT	
Released B DAVII Released B	D DAVIS	1	0-11-18 tte / Time:	Received B	- 1		- Parking	Date / Time:	THIC

ATTACHMENT 2

MOLD SERVICES DEFINITIONS & LIMITATIONS/STANDARD OF CARE AND RELIANCE





Mold Services Definitions & Limitations

"Mold" defined. Mold is a general term used to describe various types of singled-celled naturally occurring biological organisms occurring worldwide. For purposes of this report the term "mold" is broadly defined to include any living or dead fungi or related products or parts, including spores, hyphae, and mycotoxins.

Limited Scope of Mold Assessment. The scope of Apex's mold assessment services as reflected in the Proposal and this report are limited in that (i) they were physically limited to certain portions of the building structure (e.g., the Client identified Investigation Areas); and (ii) limited by accessibility to building materials or components within the Investigation Area(s). In contrast to a Limited Assessment" is a comprehensive assessment, which involves destructive sampling methods and the scope of the assessment typically extending to the entire building structure.

Time sensitive. Mold assessments are essentially a "snap shot in time," and the results are only relevant at the time of site reconnaissance. Because mold, when biologically active, is a living organism, its presence is influenced and controlled by environmental conditions. Mold assessments, therefore, are "time sensitive" in that the presence and concentration of mold and similar organisms in building structures or in the air is directly influenced by environmental conditions (such as humidity, moisture, nutrients and substrates), whether natural or caused by man, which conditions may vary significantly over relatively short periods of time.

Methodologies. Currently, mold assessment methodologies and protocols are governed by persuasive guidelines (rather than promulgated federal/state or local regulations). Presently, there is no data that supports a threshold limit or dose-response relationship for exposure to mold aeroallergens, individual pathogens, opportunistic pathogens and/or mycotoxins. The Occupational Safety and Health Administration (OSHA), the National Institute of Occupational Safety and Health (NIOSH) and other non-governmental associations, have not yet established permissible exposure limits (PELs), recommended exposure limits (RELs), or other limit values for aeroallergens. Because no limit values presently exist, Apex will not and cannot represent that the site contains no harmful microbes, mold, fungi, or their metabolites, or other latent conditions beyond those identified by the limited scope of this mold assessment.

Findings limited. Findings from a limited mold assessment are limited because of the nature of the information obtained (e.g., visual reconnaissance of readily accessible areas of building structures, interview information, anecdotal information, and limited sampling data derived from one or more specific sampling events). Apex cannot warrant the accuracy of prior or subsequent information/data, reports and services performed by other firms at the Site. Apex assumes no responsibility or liability for errors in information or data provided by or through the client or third party sources. Apex's services are not to be construed as legal or medical interpretation or advice.

Moisture Intrusion Limitation. Apex performs mold assessment services and is not a moisture intrusion, HVAC, roofing, plumbing or building envelope specialist. However, during the course of conducting its mold assessment services, Apex will report observed areas of apparent moisture intrusion. Apex does not and will not investigate the cause or causes of such observed moisture intrusion. In the event apparent moisture intrusion is observed, Apex will recommend

that the client contact a specialist (i.e., plumbing contractor, building envelope specialist, HVAC contractor, water intrusion specialist, etc.) to assist the client in determining the specific cause or causes of the moisture intrusion and remedial options.

Standard of Care

Apex performed its Services in accordance with generally accepted practices of the profession undertaken in similar services at the same time and in the same geographical area. No other warranties, expressed or implied, apply to the Services hereunder or this report.

Reliance

Apex's proposal for this project, services and this report have been prepared on behalf of and for the exclusive use of Lewisville Independent School District solely for their use and reliance in assessing the presence of mold in the Investigation Areas of the site. Lewisville Independent School District is the only party to which Apex explained the risks and limitations of the services and was solely involved in shaping the scope of services. Accordingly, reliance on this report by any other party may involve assumptions leading to an unintended interpretation of findings and opinions. With the consent of the client, Apex may offer reliance to third parties or contract with other parties to develop findings and opinions related to such party's unique risk management concerns. Notwithstanding the foregoing, reliance by any and all third parties upon the proposal, the Services or this report shall be limited in the aggregate to all relying parties to the fair market value of the Services provided by Apex.



ATTACHMENT 3

STATE LICENSES



Mike Arismendez Chair

Thomas F. Butler Vice Chair



Gerald R. Callas, M.D.

Helen Callier

Rick Figueroa

Gary F. Wesson, D.D.S., M.S.

Deborah A. Yurco

Mold Assessment Company APEX TITAN INC

License Number: ACO1061

The entity named above is licensed by the Texas Department of Licensing and Regulation.

License Expires: April 16, 2020

L . Ex

Brian E. Francis Executive Director



TEXAS DEPARTMENT OF STATE HEALTH SERVICES

BE IT KNOWN THAT

DAVID A DAVIS

is hereby licensed and authorized to perform as a

Mold Assessment Consultant

Title 25, Texas Administrative Code, Chapter 295, relating to Texas Mold Assessment and Remediation in the State of Texas and is hereby governed by the rights, privileges, and responsibilities set forth in Rules, as long as this license is not suspended or revoked.

John Wer

John Hellerstedt, M.D. Commissioner of Health

License Number: MAC1335

Control Number: 8845

Expiration Date: 1/5/2020

(Void After Expiration Date)

VOID IF ALTERED NON-TRANSFERABLE

Mike Arismendez Chair Thomas F. Butler Vice Chair



Gerald R. Callas, M.D., F.A.S.A. Helen Callier Rick Figueroa Gary F. Wesson, D.D.S., M.S. Deborah A. Yurco

Mold Assessment Consultant PHILLIP G FRONCZEK

License Number: MAC1246

The person named above is licensed by the Texas Department of Licensing and Regulation.

License Expires: October 28, 2020

Brian E. Francis Executive Director

Mike Arismendez Chair

Thomas F. Butler Vice Chair



Gerald R. Callas, M.D. Helen Callier Rick Figueroa Gary F. Wesson, D.D.S., M.S. Deborah A. Yurco

STEVE MOODY MICRO SERVICES LLC Mold Analysis Laboratory

License Number: LAB0117

The entity named above is licensed by the Texas Department of Licensing and Regulation.

License Expires: March 01, 2020

Brian E. Francis
Executive Director



AIHA Laboratory Accreditation Programs, LLC

acknowledges that

Steve Moody Micro Services, LLC

2051 Valley View Lane, Farmers Branch, TX 75234

Laboratory ID: 102577

along with all premises from which key activities are performed, as listed above, has fulfilled the requirements of the AIHA Laboratory Accreditation Programs (AIHA-LAP), LLC accreditation to the ISO/IEC 17025:2005 international standard, General Requirements for the Competence of Testing and Calibration Laboratories in the following:

LABORATORY ACCREDITATION PROGRAMS

TRIAL HYGIENE	MENTAL LEAD
□ INDUSTR	☐ ENVIRON

Accreditation Expires: September 01, 2019 Accreditation Expires: Accreditation Expires: **ENVIRONMENTAL MICROBIOLOGY**

UNIQUE SCOPES FOOD **,** 00

Accreditation Expires: Accreditation Expires: Specific Field(s) of Testing (FoT)/Method(s) within each Accreditation Program for which the above named laboratory maintains accreditation is outlined on the attached Scope of Accreditation. Continued accreditation is contingent upon successful on-going compliance with ISO/IEC 7025:2005 and AIHA-LAP, LLC requirements. This certificate is not valid without the attached Scope of Accreditation. Please review the AIHA-LAP, LLC website (www.aihaaccreditedlabs.org) for the most current Scope.

William Walsh, CIH

Chairperson, Analytical Accreditation Board

Revision 15: 03/30/2016

Cheny C. Charten

Cheryl O. Morton

Managing Director, AIHA Laboratory Accreditation Programs, LLC

Date Issued: 08/31/2017



AIHA Laboratory Accreditation Programs, LLC SCOPE OF ACCREDITATION

Steve Moody Micro Services, LLC

2051 Valley View Lane, Farmers Branch, TX 75234

Laboratory ID: **102577** Issue Date: 08/31/2017

The laboratory is approved for those specific field(s) of testing/methods listed in the table below. Clients are urged to verify the laboratory's current accreditation status for the particular field(s) of testing/Methods, since these can change due to proficiency status, suspension and/or withdrawal of accreditation.

Environmental Microbiology Laboratory Accreditation Program (EMLAP)

Initial Accreditation Date: 06/01/2003

EMLAP Category	Field of Testing (FoT)	Method	Method Description (for internal methods only)
	Air - Culturable	SOP Q-00039	In House: Determination of Fungal Concentrations in Airborne Samples Utilizing Brightfield Microscopy (cultured)
	Bulk - Culturable	SOP Q-00040	In House: Determination of Fungal Concentration in Bulk and Surface Samples Utilizing Brightfield Microscopy (cultured)
Fungal	Surface - Culturable	SOP Q00040	In House: Determination of Fungal Concentrations in Bulk and Surface Samples Utilizing Brightfield Microscopy (cultured)
Fungal	Air - Direct Examination	SOP Q-00037	ASTM D7391-09 (Modified): Determination of Fungal Concentrations in Airborne Samples Utilizing Brightfield Microscopy (noncultured)
	Bulk - Direct Examination	SOP Q-00038	In House: Determination of Fungal Particulates in Bulk and Surface Samples Utilizing Brightfield Microscopy (noncultured)
	Surface - Direct Examination	SOP Q-00038	In House: Determination of Fungal Particulates in Bulk and Surface Samples Utilizing Brightfield Microscopy (noncultured)

A complete listing of currently accredited Environmental Microbiology laboratories is available on the AIHA-LAP, LLC website at: http://www.aihaaccreditedlabs.org

Effective: 03/12/2013

102577_Scope_EMLAP_2017_08_31

Page 1 of 1